

# VK1021 STANDARD RESPONSE PENDENT SPRINKLER (K5.6)

WARNING: Cancer and Reproductive Harm-

www.P65Warnings.ca.gov

The Viking Corporation, 210 N Industrial Park Drive, Hastings MI 49058

Telephone: 269-945-9501 Technical Services: 877-384-5464 Fax: 269-818-1680 Email: techsvcs@vikingcorp.com Visit the Viking website for the latest edition of this technical data page www.vikinggroupinc.com

#### 1. DESCRIPTION

The Viking VK1021 Standard Response Pendent Sprinkler is a small thermosensitive glass bulb spray sprinkler available with various finishes and temperature ratings to meet design requirements. The special Polyester and Electroless Nickel PTFE (ENT) coatings can be used in decorative applications where colors are desired. In addition, these coatings have been investigated for installation in corrosive environments and are Listed and Approved as indicated in the Approval Chart.

# LISTINGS AND APPROVALS



**UL Listed: Category VNIV** 



FM Approved: Classes 2017, 2015, 2043

Refer to the Approval Chart and Design Criteria for requirements that must be followed.

#### **TECHNICAL DATA**

#### Specifications:

Minimum Operating Pressure: 7 psi (0.5 bar) Rated to: UL - 250 PSI (17.2 bar) WWP FM - 175 PSI (12 bar) WWP

Factory tested hydrostatically to 500 psi (34.5 bar).

Thread size: 1/2" NPT (15 mm BSPT) Nominal K-factor: 5.6 U.S. (80.6 metric\*)

Glass-bulb fluid temperature rated to -65 °F (-55 °C)

\* Metric K-factor measurement shown is in Bar. When pressure is measured in kPa, divide the metric K-factor shown by 10.0.

## **Material Standards:**

Sprinkler Body: Brass CW602N, UNS-C84400 or QM Brass

Deflector: Stainless Steel UNS S30400 Pip Cap Shell - Stainless Steel UNS-S44400 Pip Cap Disc - Stainless Steel UNS-S30100

Belleville Spring - Nickel Alloy Pip Cap Seal - Polytetrafluoroethylene (PTFE)

Compression Screw: Brass CW612N, CW508L, UNS-C36000 or UNS-C26000

Shipping Cap: Polyethylene

Bulb: Glass, nominal 5 mm diameter

#### **Finishes and Temperatures:**

Finish	Brass	Chrome	White Polyester	Black Polyester	ENT	
Suffix	Α	F	M-/W	M-/B	JN	
Temperature	135 °F (57 °C)	155 °F (68 °C)	175 °F (79 °C)	200 °F (93 °C)	286 °F (141 °C)	Open
Suffix	Α	В	D	E	G	Z

Ordering Information: (Refer to Table 1 and the current Viking List Price Book.)

#### 4. INSTALLATION

Refer to appropriate NFPA, FM Global, and/or any other applicable installation standards.

During fire conditions, when the temperature around the sprinkler reaches its operating temperature, the heat-sensitive liquid in the glass bulb expands, causing the bulb to shatter, releasing the pip cap assembly. Water flowing through the sprinkler orifice strikes the sprinkler deflector, forming a uniform spray pattern to extinguish or control the fire.

## 6. INSPECTIONS, TESTS AND MAINTENANCE

Refer to NFPA 25 for Inspection, Testing and Maintenance requirements.

## 7. AVAILABILITY

Viking Sprinkler Model VK1021 is available through a network of domestic and international distributors. See The Viking Corporation web site for the closest distributor or contact The Viking Corporation.

#### 8. GUARANTEE

For details of warranty, refer to Viking's current list price schedule or contact Viking directly.



# VK1021 STANDARD RESPONSE PENDENT SPRINKLER (K5.6)

The Viking Corporation, 210 N Industrial Park Drive, Hastings MI 49058
Telephone: 269-945-9501 Technical Services: 877-384-5464 Fax: 269-818-1680 Email: techsvcs@vikingcorp.com
Visit the Viking website for the latest edition of this technical data page www.vikinggroupinc.com

### **TABLE 1: ORDERING INFORMATION**

Instructions: Using the sprinkler base part number,
(1) add the suffix for the desired Finish
(2) add the suffix for the desired Temperature Rating.

Sprinkler	Size		1: Finishes		2: Temperature Ratings				
Base Part No.	NPT Inch	BSPT mm	Description	Suffix <sup>1</sup>	Nominal Rating	Bulb Color	Max. Ambient Ceiling Temperature <sup>3</sup>	Suffix	
19915	1/2		Brass	Α	135 °F (57 °C)	Orange	100 °F (38 °C)	Α	
19927 <sup>7</sup>		15	Chrome	F	155 °F (68 °C)	Red	100 °F (38 °C)	В	
23099 <sup>7</sup>	1/2		White Polyester 4,6	M-/W	175 °F (79 °C)	Yellow	150 °F (65 °C)	D	
			Black Polyester 4,6	M-/B	200 °F (93 °C)	Green	150 °F (65 °C)	E	
			ENT 4,5,6	JN	286 °F (141 °C)	Blue	225 °F (107 °C)	G	
				•	OPEN			Z	

**Example**: 19915MB/W = VK1021 with White Polyester Finish and 155 °F (68 °C) Nominal temperature rating. This sprinkler is to be installed into an area with a maximum ambient temperature of 100 °F (38 °C) meaning if the area will experience temperatures above the maximum ambient rating, you shall use a higher temperature-rated sprinkler.

#### **Accessories**

#### Sprinkler Wrenches (see Figure 1):


- A. Installer Wrench: Part No. 22055.B. Cabinet Wrench: Part No. 20901M/B.
- C. Recessed Socket Wrench: Part No. 20951M/B2.
- D. Straight Wrench: Part No. 22940MB

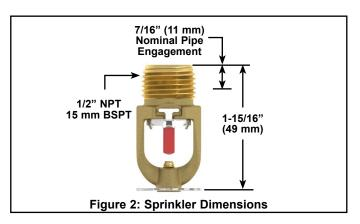
#### Sprinkler Cabinet:

A. Up to 6 sprinklers: Part number 01724A. B. 6-12 Sprinklers: Part number 01725A.

#### **Footnotes**

- 1. Where a dash (-) is shown in the Finish suffix designation, insert the desired Temperature Rating suffix. See example above.
- 2. Requires a 1/2" ratchet which is not available from Viking.
- 3. Based on NFPA 13, NFPA 13R, and NFPA 13D. Other limits may apply, depending on fire loading, sprinkler location, and other requirements of the Authority Having Jurisdiction. Refer to specific installation standards.
- 4. UL Listed as corrosion resistant.
- 5. FM Approved as corrosion resistant.
- 6. The corrosion resistant coatings have passed the standard corrosion test required by the approving agencies indicated in the Approval Chart. These tests cannot and do not represent all possible corrosive environments. Prior to installation, verify through the end-user that the coatings are compatible with or suitable for the proposed environment. For automatic sprinklers, the ENT coating is applied to all exposed exterior surfaces, including the waterway.
- 7. UL Listed for 250 PSI (17.2 bar) WWP.







# VK1021 STANDARD RESPONSE PENDENT SPRINKLER (K5.6)

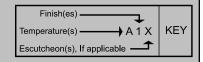
The Viking Corporation, 210 N Industrial Park Drive, Hastings MI 49058

Telephone: 269-945-9501 Technical Services: 877-384-5464 Fax: 269-818-1680 Email: techsvcs@vikingcorp.com

Visit the Viking website for the latest edition of this technical data page www.vikinggroupinc.com

#### **APPROVAL CHART**

### Viking Standard Response Pendent Sprinkler VK1021 K5.6 (80.6 metric)



Sprinkler Base Part Number¹	Thread Size		Listings and Approvals <sup>2</sup>					
	NPT	BSPT	cUI	Lus	FM			
	Inch	mm	Approval Code(s)	Maximum WWP	Approval Code(s)	Maximum WWP		
19915	1/2		A1, B2X, B3Y	175 PSI (12 bar)	A1, B2X, B3Y	175 PSI (12 bar)		
19927		15	A1, B2X, B3Y	250 PSI (17.2 bar)	A1, B2X, B3Y	175 PSI (12 bar)		
23099	1/2		A1, B2X, B3Y	250 PSI (17.2 bar)	A1, B2X, B3Y	175 PSI (12 bar)		

#### **Approved Temperature Rating Codes:**

- **A** = 135 °F (57 °C), 155 °F (68 °C), 175 °F (79 °C), 200 °F (93 °C) and 286 °F (141 °C)
- **B** = 135 °F (57 °C), 155 °F (68 °C), 175 °F (79 °C), and 200 °F (93 °C)

# **Approved Finish Codes:**

- 1 = Brass, Chrome, White Polyester 3,4, Black Polyester 3,4, and ENT 4,5
- 2 = Brass, Chrome, White Polyester 3,4, and Black Polyester 3,4
- $3 = ENT^{4,5}$

#### **Approved Escutcheon Codes:**

- X = Installed with Viking Recessed Escutcheons Models NP-1, NP-2, and NP-3, or Viking Standard Surface Mounted Escutcheons
- Y = Installed with Viking Model NP-1 Recessed Escutcheon OR Standard Surface Mounted Escutcheons

#### **Footnotes**

- <sup>1</sup> Base Part number is shown. For complete part number, refer to Viking's current price schedule.
- <sup>2</sup> This table shows the listings and approvals available at the time of printing. Check with the manufacturer for any additional approvals.
- Other colors are available upon request with the same Listings and Approvals as the standard colors.
- 4 cULus Listed as corrosion resistant.
- 5 FM Approved as corrosion resistant.

# **DESIGN CRITERIA - UL**

#### **cULus Listing Requirements:**

The Viking VK1021 Standard Response Pendent Sprinkler is cULus Listed as indicated in Approval Chart for installation in accordance with the latest edition of NFPA 13 for standard spray sprinklers.

- · Designed for use in Light, Ordinary, and Extra Hazard occupancies.
- The sprinkler installation rules contained in NFPA 13 for standard spray Pendent sprinklers shall be followed.

IMPORTANT: Always refer to Form No. F\_091699 - Care and Handling of Sprinklers. Also refer to Form No. F\_080614 for general care, installation, and maintenance information. Viking sprinklers are to be installed in accordance with the latest edition of Viking Technical Data, the appropriate standards of NFPA, LPCB, APSAD, VdS or other similar organizations, and also with the provisions of governmental codes, ordinances, and standards, whenever applicable.

#### **DESIGN CRITERIA - FM**

## FM Approval Requirements:

The Viking VK1021 Standard Response Pendent Sprinkler is FM Approved as standard response Non-Storage Pendent sprinkler as indicated in the FM Approval Guide. For specific application and installation requirements, reference the latest applicable FM Loss Prevention Data Sheets (including Data Sheet 2-0). FM Global Loss Prevention Data Sheets contain guidelines relating to, but not limited to: minimum water supply requirements, hydraulic design, ceiling slope and obstructions, minimum and maximum allowable spacing, and deflector distance below the ceiling.

NOTE: The FM Installation guidelines may differ from UL and/or NFPA criteria.

IMPORTANT: Always refer to Form No. F\_091699 - Care and Handling of Sprinklers. Also refer to Form No. F\_080614 for general care, installation, and maintenance information. Viking sprinklers are to be installed in accordance with the latest edition of Viking Technical Data, the appropriate standards of NFPA, LPCB, APSAD, VdS or other similar organizations, and also with the provisions of governmental codes, ordinances, and standards, whenever applicable.



# VK1021 STANDARD RESPONSE PENDENT SPRINKLER (K5.6)

The Viking Corporation, 210 N Industrial Park Drive, Hastings MI 49058

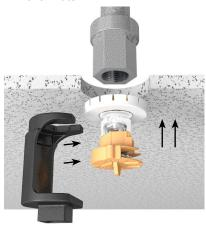
Telephone: 269-945-9501 Technical Services: 877-384-5464 Fax: 269-818-1680 Email: techsvcs@vikingcorp.com

Visit the Viking website for the latest edition of this technical data page www.vikinggroupinc.com

1. Install the escutcheon inner ring onto the sprinkler threads.



Carefully slide the wrench\*\* sideways around the protective cap then push upwards to engage with the sprinkler wrench flats.



3. Install the sprinkler and escutcheon assembly into the pipe fitting. Be sure the escutcheon outer ring contacts the surface of the finished ceiling.

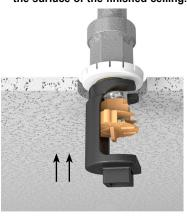


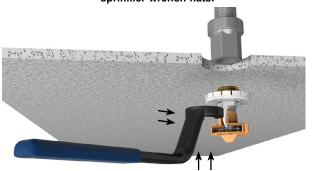
Figure 3: Recessed Installation (with Recessed Socket Wrench)

\*\*A 1/2" ratchet is required (not available from Viking).

1. Install the escutcheon inner ring onto the sprinkler threads.



Carefully slide the wrench sideways around the protective cap then push upwards to engage with the sprinkler wrench flats.



3. Install the sprinkler and escutcheon assembly into the pipe fitting. Be sure the escutcheon outer ring contacts the surface of the finished ceiling.



Figure 4: Recessed Installation (with standard Installer's Wrench)



# VK1021 STANDARD RESPONSE PENDENT SPRINKLER (K5.6)

The Viking Corporation, 210 N Industrial Park Drive, Hastings MI 49058
Telephone: 269-945-9501 Technical Services: 877-384-5464 Fax: 269-818-1680 Email: techsvcs@vikingcorp.com
Visit the Viking website for the latest edition of this technical data page www.vikinggroupinc.com

1. Install the escutcheon onto the sprinkler threads.

2. Carefully slide the wrench\*\* sideways around the protective cap then push upwards to engage with the sprinkler wrench flats.

3. Install the sprinkler and escutcheon assembly into the pipe fitting. Be sure the escutcheon contacts the surface of the finished ceiling.

Figure 5: Installation (with Straight Wrench)

2-1/8" (54 mm) 2-1/8" (54 mm) Model NP-2 or NP-3 Model NP-1 Recessed **Thread-On Recessed** Ceiling opening size: **Escutcheon** Escutcheon Minimum: 2-5/16" (59 mm) (NP-3 Outer ring has a Maximum: 2-1/2" (64 mm) larger diameter) Min. 13/16" Min. 15/16" (21 mm) (24 mm) Max. 1-7/16' Max. 1-3/4" (37 mm) (44 mm) Ceiling opening size: Minimum: 2-5/16" (59 mm) Maximum: 2-1/2" (64 mm) 1-7/16" (37 mm) Standard Surface-Mounted Escutcheon Figure 6: Installation Dimensions with Viking Escutcheons